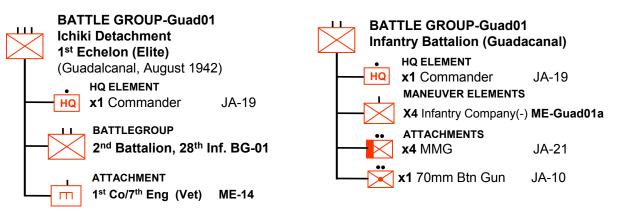
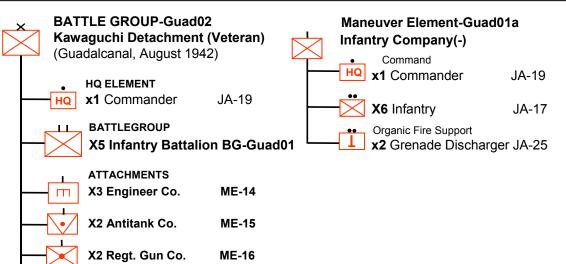
Ichiki/Kawaguchi Detachments-Guadacanal





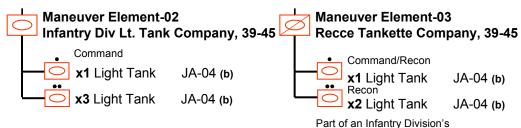
FIRE SUPPORT ELEMENT

X1 Field Gun Co. FS-01

Japanese Armor

Japanese Armor is organized so that one stand represents approximately 1 stand=3 actual vehicles. This does not always divide precisely into the platoon organization. Where a discrepancy exists, the 1:3 ratio took precedence.

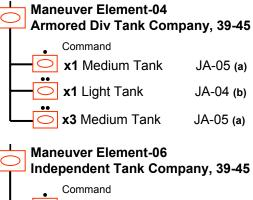




Reconnaissance Regiment

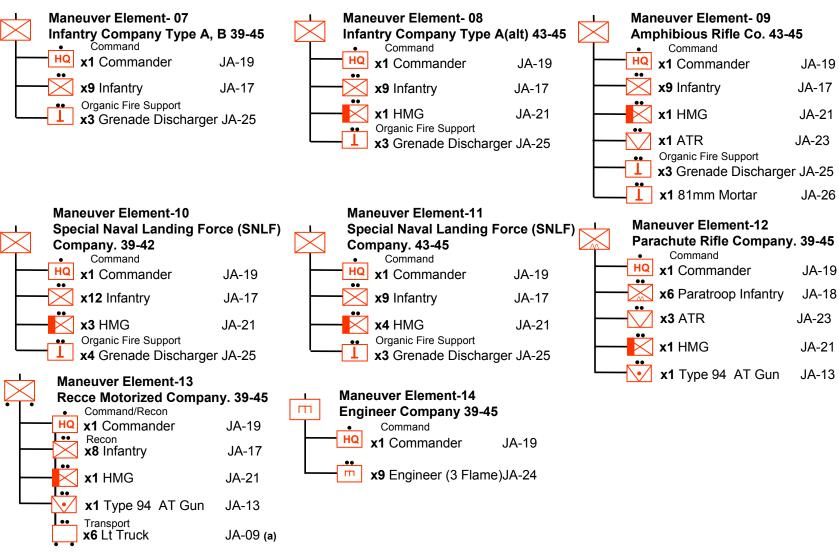
npany, 39-45 JA-05 (a) JA-04 (b) JA-05 (a)

- Medium Tanks could be Type 89-Yi-Go JA-04, Type 97-Chi-Ha JA-05, Type 97-Shinoto Chi-Ha JA-06, or Type 1-Chi-He JA-P02
- (b) Light Tanks could be Type-94-Tankette JA-01, Type 97-Te-Ke JA-02, Type 98-Ha-Go JA-03, or Type 98-Ke-Ni JA-P03



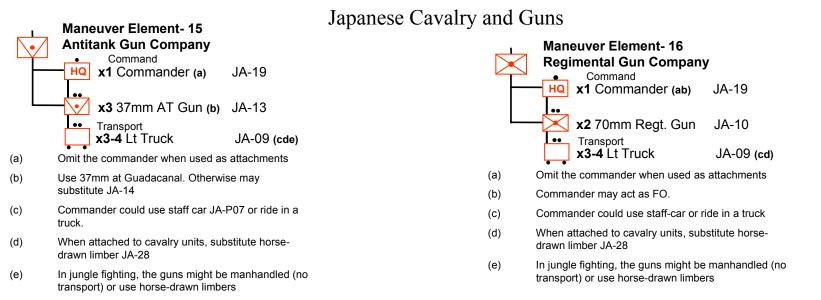


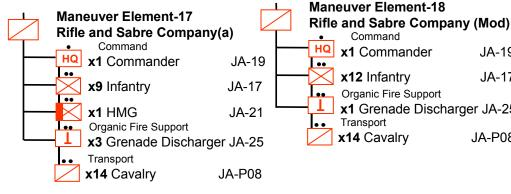
Japanese Infantry Organizations



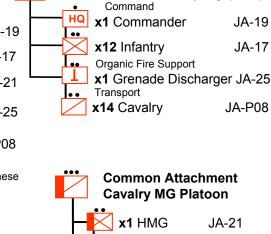
Part of an Infantry Division's Reconnaissance Regt.

(a) Or JA-14





(a) Essentially a mounted infantry company, Japanese cavalry units fought mounted primarily in China.



x1 ATR Transport x2 Cavalry JA-23

JA-P08



(a) Part of an infantry division's reconnaissance troops. While mounted in theory, these formations were often used dismounted on the Pacific Islands

Japanese Artillery

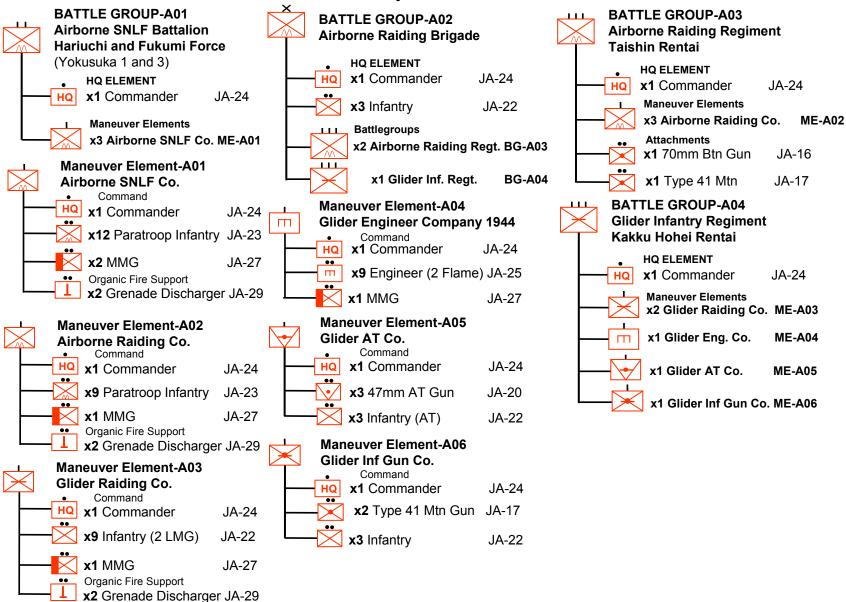
Fire Support Element-01



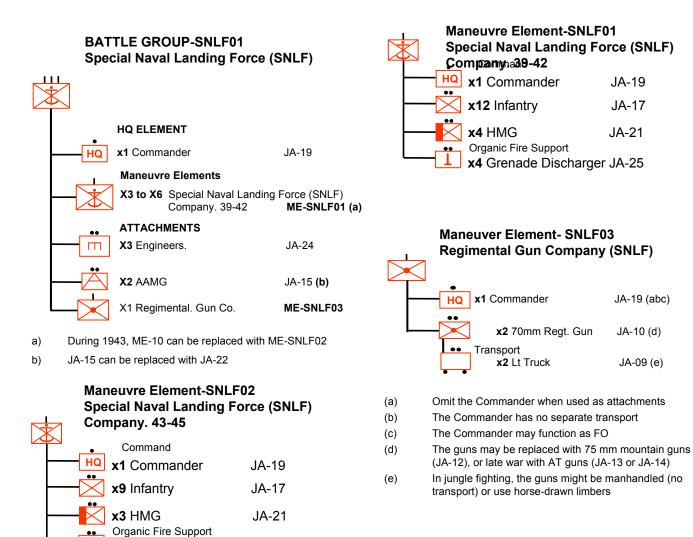
- (a) The Forward Observer may be attached to any maneuver element
- (b) Indirect Fire weapon rating: -1 vs V, 0 vs T,G,sV

Japanese Airborne Troops from the article "Airborne Samurai-Reference notes for ASL"

By Steven C. Swann



SNLF (from Nigel Perry)



x3 Grenade Discharger JA-25